Getting Student Results in AAPPL

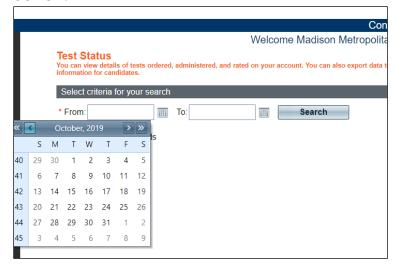
Log in to the Client website.

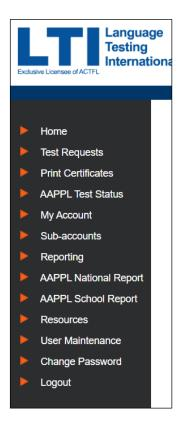
Select Report from menu:

 Your left menu will have fewer items, but you should be able to select "AAPPL Test Status" to locate your students' results.

Report criteria

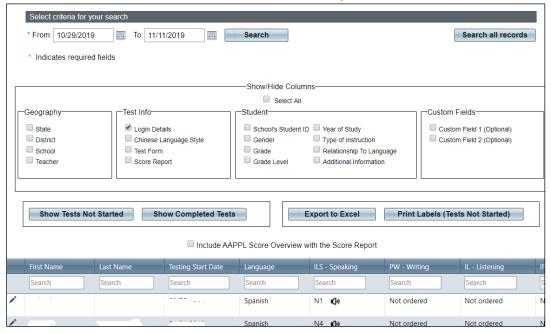
 You will be asked to define when the test was given (between what dates). This is done through a calendar for both start and end search dates.
After selecting dates, click on the "Search" button.





Report results

You are able to filter results to find students you wish to find



Listening to a student's answers (ILS only)

• Click on the "speaker" icon in line with each student's name



• For each question, the student's response can be played.

